
Snakes and Ladders 2, 5 and 10 Times Tables

You will need...

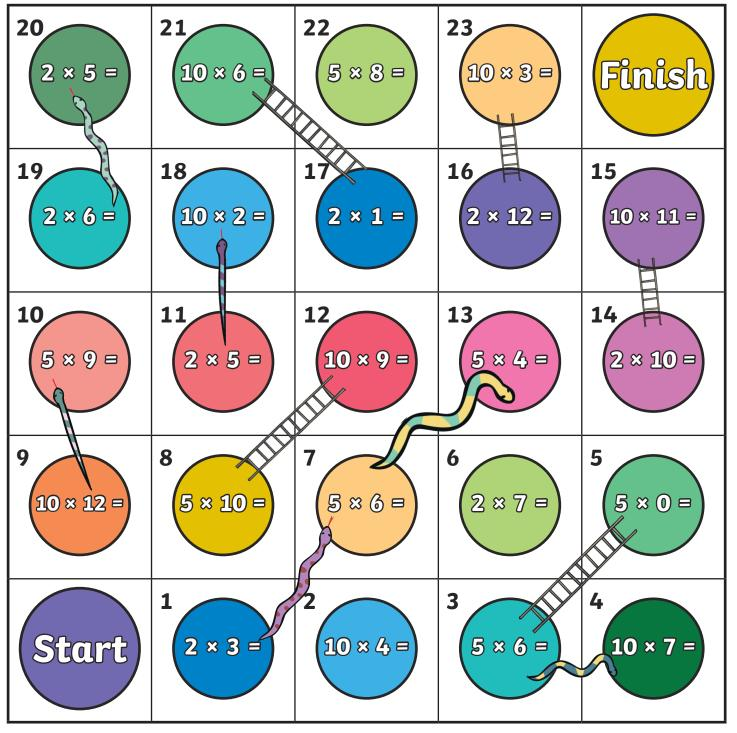
- The Snakes and Ladders Board Game board
- A dice
- A counter per player

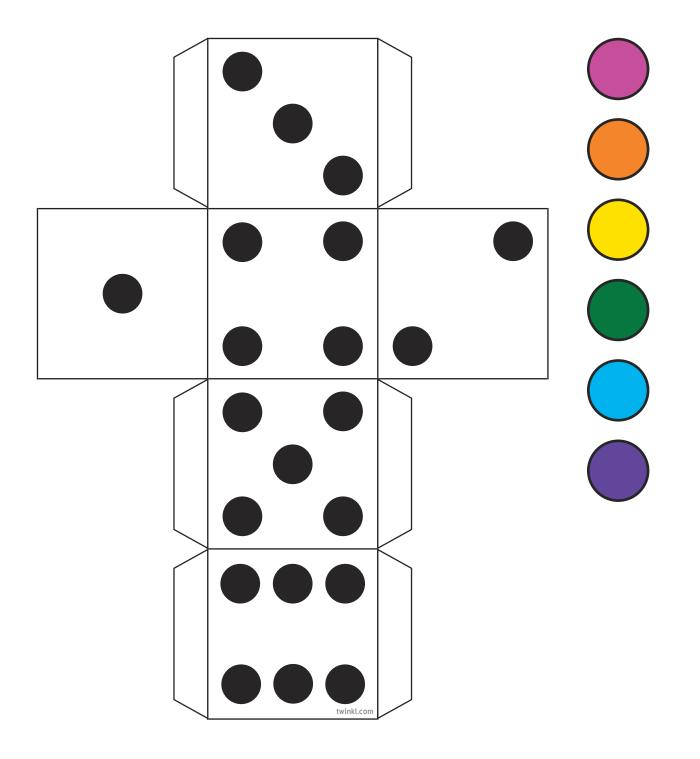


How to play...

- 1. Players take it in turns to roll the dice. The player with the highest number goes first, the player with the second highest goes second and so on.
- 2. When it's their turn, players move their counter the number of spaces shown on the dice and answer the calculation they land on.
- 3. If the answer given to the calculation is correct, play continues as usual:
 - landing on a snake's head the player slides their counter down the snake;
 - landing at the bottom of a ladder the player moves their counter up the ladder
- 4. If the answer given to the calculation is incorrect, the player misses a go.
- 5. The first player to reach the finish is the winner!








Snakes and Ladders 2, 5 and 10 Times Tables Answers

You will need...

- The Snakes and Ladders Board Game board
- A dice
- A counter per player



How to play...

- 1. Players take it in turns to roll the dice. The player with the highest number goes first, the player with the second highest goes second and so on.
- 2. When it's their turn, players move their counter the number of spaces shown on the dice and answer the calculation they land on.
- 3. If the answer given to the calculation is correct, play continues as usual:
 - landing on a snake's head the player slides their counter down the snake;
 - landing at the bottom of a ladder the player moves their counter up the ladder.
- 4. If the answer given to the calculation is incorrect, the player misses a go.
- 5. The first player to reach the finish is the winner!



